Getting The Most From Your -Hotline Helpline Program

Leveraging the Data to Gain Key Insights into Your Organizational Culture

Joseph Agins, CCEP, CECM, CFE
Institutional Compliance Officer, Sam Houston State University

Learning Objectives

- How your helpline program data can help you to understand the ethical culture of your institution
- \bullet Using the data to zero-in on hotspots and stamp out fires before they get too big
- Benchmarking your results against the industry to measure success and identify areas for improvement

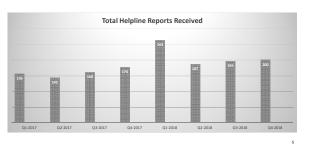


Overall Report Volume

- Are people using the helpline?
- If so, to what extent?
- If not, why?
- Research and track anomalies

4

ABC Widgets, Inc.



Report Rate per 100 Employees

- Volume per 100 Employees
 - If your organization has 25,000 employees and you receive 500 reports, this would equate to 2 out of every 100 employees reporting
 - 500/25,000x100=2
 - When compared to the benchmark we see that this institution receives more reports than the average. What might this mean?
- No or few reports at all
 - Why this is important?

ABC Widgets, Inc.

Report Rate	FY2015	FY2016	FY2017	FY2018	Benchmark
	2.2	2.5	2.4	2	1.4

Substantiation Rate

- The benchmark average is 40% substantiated
- A higher substantiation rate can mean:
 - You are receiving a higher quality of reports from reporters
 - You have well trained investigators who are conducting better and/or more thorough investigations
- Below average numbers may indicate problems with one or both of the above or:
 Maybe your program has not been socialized well or is in need of a refresh

 - Maybe there is an issue of improper use by employees
 Maybe your investigative staff is in need of training
 Maybe there is too much pressure being placed on speed as opposed to quality
 - Maybe you don't have a good e-forensics team

Case Disposition	FY2015	FY2016	FY2017	FY2018	Benchmark
Substantiated	53%	57%	54%	49%	40%
Unsubstantiated	47%	43%	46%	51%	60%

Reports vs. Inquiries

- Depends on how your particular program is set up
- Are your employees using the hotline to report allegations or ask questions?
- The cross-industry benchmark is 80/20 with 80% being reports
- The hotline (helpline) can be a very powerful and even more effective tool if it is also used as an avenue for employees to go to for help

10

ABC Widgets, Inc.

Reason for Contact	FY2015	FY2016	FY2017	FY2018	Benchmark
Reporting a violation, allegation or concern of wrong-doing	98%	95%	90%	88%	80%
Question or request for guidance	2%	5%	10%	12%	20%

Benchmark source: Navex Global 2015 Ethics & Compliance Hotline Benchmark Report

Anonymity Rate

- The benchmark average is approximately 70/30
- Why do employees choose to report anonymously?
 - Do not want to be a snitch
 - Do not want to get involved
 - Fear of retaliation
 - Feel their report may not be handled confidentially
 - \bullet Do not understand and/or have confidence in the investigative process
 - Assume nothing will be done and reporting is just a waste of time
- Employee Trust

12


ABC Widgets, Inc.

Report Type	FY2015	FY2016	FY2017	FY2018	Benchmark
Anonymous	23%	22%	18%	16%	61%
Named Reporter	77%	78%	82%	84%	39%

Reporter Follow-up to Anonymous Reports

- Follow-ups are critical for us to adequately understand and/or investigate the report.
- The benchmark shows only 30% of these reporters call back.
- If you are over 30% what are you doing as we all want to know?
- If well under the average why might this be?
 - Poor, inconsistent messaging about hotline program and how it works
 Slow, delayed and inadequate acknowledgements

 - Could be a red-flag indicator with respect to culture



D = 1 = 1 = 1 = 1		احمالا			
керогі	ing Me	tnod			
• Phone					
• Web Sub					
		tranet, mail tion importa	, email, walk	c-in	
• willy is ti	iis iiiiOiiiia	tion importa	alit.		
					16
ABC W	idgets,	Inc.			
,,,,,,,,,,,,,,,,,,,,,,,,,,,,,,,,,,,,,,,	.ugcto,				
Reporting	FY2015	FY2016	FY2017	FY2018	Benchmark
Method Helpline - Phone	2 45%	49%	53%	54%	32%
Helpline – Web		19%	20%	19%	23%
Submission Other – Intrane	t, 31%	32%	27%	27%	45%
phone, fax, email, walk-in					
Panchmork course Mount	Diabat 2016 Ethics & Comelia	nce Hotline Benchmark Report			
DETERMINATION CO. PROVEN	Josef 2023 Lines & Compile	ne nouse pentimurnesport			17
	_				
Report	Source	2			
M/h aua - · · ·					
wnere are					
- Farmir	your repo	rts coming f	rom?		
• Employe	es	rts coming f	rom?		
• Custome	es	rts coming f	rom?		
CustomeVendors	es		rom?		

ABC Widgets, Inc.

Report Source	FY2014	FY2015	FY2016	FY2017	FY2018	Benchmark
Employee	91%	89%	87%	90%	91%	94%
Customer	6%	8%	8%	5%	4%	1%
Other	4%	3%	5%	5%	5%	4%

Report Type

- Standard allegation categories
 Accounting, Auditing & Financial Reporting
 Business Integrity
 HR, Diversity and Workplace Respect
 Environment, Health and Safety
 Misuse, Misappropriation of Corporate Assets
- More specific breakdowns based on your needs/industry
 Clery Act violations
 FERPA

 - Title IX
 Athletics Compliance

Report Type	FY2016 (597 total)	FY2017 (634 total)	FY2018 (845 total)
Accounting or Auditing Practices	7 (1%)	2 (<1%)	4 (<1%)
Conflict of Interest	30 (5%)	9 (1%)	11 (1%)
Discrimination	12 (2%)	14 (2%)	20 (2%)
Environmental Health & Safety	4 (<1%)	6 (<1%)	2 (<1%)
Gifts	6 (1%)	3 (<1%)	9 (1%)
Harassment	58 (10%)	13 (2%)	12 (1%)
Misuse of Resources	36 (6%)	31 (5%)	14 (2%)
Retaliation	7 (1%)	6 (<1%)	4 (<1%)
Theft	2 (<1%)	3 (<1%)	3 (<1%)

Sanction Type

For those cases that are substantiated, what is the severity? What types of sanctions are being levied?

- Coaching/Verbal Warning
- Discussion Memo
- Written Warning
- Termination

22

ABC Widgets, Inc.

Sanction	FY2015	FY2016	FY2017	FY2018
Termination	31 (11%)	22 (9%)	13 (7%)	26 (10%)
Written Warning	71 (25%)	48 (20%)	27 (16%)	25 (19%)
Discussion Memo	154 (54%)	136 (57%)	109 (63%)	81 (60%)
Coaching	31 (11%)	33 (14%)	25 (14%)	31 (12%)

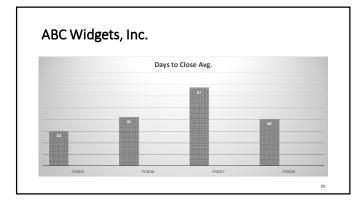
23

Case Closure Time

- Benchmark average is 42 days
- Typically 30-45 days is seen as a reasonable time frame
- The longer it takes the more opportunity for a negative impact for all involved
- Longer time frames can erode trust in the system/program and ultimately quell future reporting

Benchmark source: Novex Global 2017 Ethics & Compliance Hotline & Incident Management Benchmark Report

24



Thoughts about ABC Widgets Culture?

- Are employees and/or others aware of and using the helpline?
- Are quality helpline reports being received?
- Are employees seeking help with E&C questions?
- Do employees have confidence in the organization/process that reports will be handled confidentially?
- Are employees concerned about retaliation?
- Are investigations handled and managed effectively?
- Are issues being spotted and addressed?

Benchmarking Sources

- SCCE Compliance Effectiveness Survey
- Navex E&C Hotline & Incident Management Benchmark Report
 12,500 Global Clients

 - World's largest database of reports
 5,132 clients using hotline and/or incident management system

 - 38.5 million employees total
 Generate nearly 1 million reports per year · Covering 26 industries and 45 sub-industries
- ECI's Global Benchmark on Workplace Ethics Report
- LRN Ethics & Compliance Program Effectiveness Report
- Your own past performance

Some Best Practices to Consider

- Use a good case management system
- Measure, track and report
- Keep it simple
- Use multiple benchmarking sources if possible
- Survey employee perceptions of your Helpline program
- Do periodic quality control check-ups
- Make sanitized results available to employees
- Learn and share best practices!

20

Questions? Thoughts? Ideas?

Thank You!



Joseph Agins, CCEP, CECM, CFE
Institutional Compliance Officer | Adjunct Professor White-Collar Crime
Sam Houston State University | Huntsville, TX 77341
P: 936-294-2671 | C: 602-330-4679 | E: jxa101.shsu.edu